### **VFZA Facts**

#### Ticker

Price Return: VFZA
Total Return: VFZAG
Net Total Return: VFZAN

Index Launch November 29, 2023

Base Value 1,000 on December 15, 2000

Index Calculation Every fifteen (15) seconds

Reconstitution Dates Every 3rd Friday of March and September

Rebalancing Dates Every 3rd Friday of March, June, September and December

Index Rules
Available at vettafi.com

# Portfolio Characteristics

Number of Companies: 34

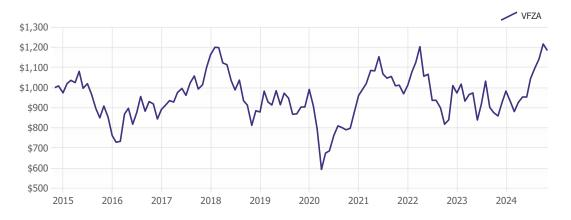
Company Size by Market Capitalization (millions):

Average: \$8,880 Median: \$5,680 Largest: \$41,790 Smallest: \$2,295

## **Performance Data**

3 Month: 7.8% 24.2% 6 Month: 20.5% YTD: 1 Year: 37.8% Annualized 3 Year: 5.4% Annualized 5 Year: 5.6% Annualized 10 Year: 1.7% 24.7% Standard Deviation: Sharpe Ratio: 0.08 The VettaFi South Africa Large/Mid Cap Country Index represents the investment opportunity in the Large/Mid Cap segment of South Africa's market.

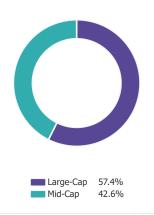
# Performance of \$1,000 invested



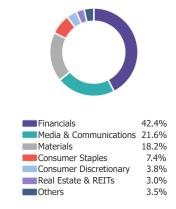
# **Top 10 Constituents**

Company Name	Sector	Ticker	Index Weight
Naspers Limited	Media & Communications	NPN SJ	16.2%
Firstrand Ltd	Financials	FSR SJ	9.1%
Standard Bank Group Ltd.	Financials	SBK SJ	7.2%
Gold Fields Ltd	Materials	GFI SJ	5.7%
Capitec Bank Holdings Ltd	Financials	CPI SJ	5.7%
Anglogold Ashanti PLC	Materials	AU	4.6%
Sanlam Ltd	Financials	SLM SJ	3.5%
MTN Group Ltd	Media & Communications	MTN SJ	3.3%
Nedbank Group Ltd	Financials	NED SJ	3.2%
Absa Group Ltd	Financials	ABG SJ	3.1%
		Total:	61.5%

#### **Market Capitalization**



#### **Sector Weightings**



VettaFi, a data, analytics, and thought leadership company, is transforming financial services from an industry to a community — one relationship at a time. In addition to providing interactive online tools and research, VettaFi offers asset managers an array of indexing and digital distribution solutions to innovate and scale their businesses. With billions in assets benchmarked to its indices — and more than 200 customers globally — asset managers look to VettaFi for benchmarks and best-in-class index solutions.

It is not possible to invest directly in an index. Index performance does not reflect the deduction of any fees or expenses. VettaFi does not sponsor, endorse, sell, or promote any investment product linked to or based on the VettaFi South Africa Large/Mid Cap Index. Performance is provided on a total-return basis. Correlation is based on monthly data over the trailing 120 month period. Percentage of positive months, standard deviation, value of \$1,000, and Sharpe ratio comparisons are based on monthly data over the trailing 120 month period. The VettaFi South Africa Large/Mid Cap Index is the exclusive property of VettaFi, which shall have no liability for any errors or omissions in calculating the Index.