VFMX Facts

Ticker
Price Return: VFMX
Total Return: VFMXG
Net Total Return: VFMXN

Index Launch November 29, 2023

Base Value 1,000 on December 15, 2000

Index Calculation Every fifteen (15) seconds

Reconstitution Dates Every 3rd Friday of March and September

Rebalancing Dates Every 3rd Friday of March, June, September and December

Index Rules
Available at vettafi.com

Portfolio Characteristics

Number of Companies: 27

Company Size by Market Capitalization (millions):

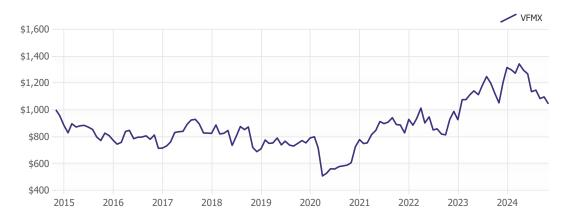
Average: \$12,003 Median: \$6,389 Largest: \$49,069 Smallest: \$1,041

Performance Data

3 Month: -8.9% -19.4% 6 Month: -20.6% YTD: 1 Year: -0.7% Annualized 3 Year: 5.6% Annualized 5 Year: 6.3% Annualized 10 Year: 0.4% Standard Deviation: 23.5% Sharpe Ratio: 0.20

The VettaFi Mexico Large/Mid Cap Country Index represents the investment opportunity in the Large/Mid Cap segment of Mexico's market.

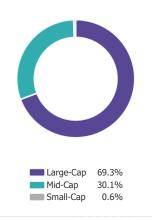
Performance of \$1,000 invested



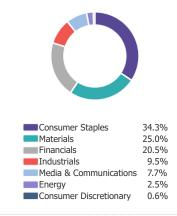
Top 10 Constituents

Company Name	Sector	Ticker	Index Weight
Grupo Mexico SAB de CV	Materials	GMEXICOB MM	18.4%
Fomento Economico Mexicano S A B de C V	Consumer Staples	FEMSAUBD MM	11.6%
Grupo Financiero Banorte S.A.B. de C.V.	Financials	GFNORTEO MM	11.3%
America Movil S.A.B. de C.V.	Media & Communications	AMXB MM	7.7%
Wal-Mart De Mexico	Consumer Staples	WALMEX* MM	7.6%
CEMEX S.A.B. de C.V.	Materials	CEMEXCPO MM	4.5%
Grupo Aeroportuario Del Pacifico S.A.B.	Industrials	GAPB MM	4.0%
Arca Continental S.A.B. de C.V.	Consumer Staples	AC* MM	3.9%
Grupo Financiero Inbursa S.A.B. de C.V.	Financials	GFINBURO MM	2.9%
Grupo Bimbo S.A.B de C.V.	Consumer Staples	BIMBOA MM	2.6%
		Total:	74.6%

Market Capitalization



Sector Weightings



VettaFi, a data, analytics, and thought leadership company, is transforming financial services from an industry to a community — one relationship at a time. In addition to providing interactive online tools and research, VettaFi offers asset managers an array of indexing and digital distribution solutions to innovate and scale their businesses. With hillions in assets benchmarked to its indices—and more than 200 customers alphalty—asset managers look to VettaFi for benchmarks and best in class index solutions.

trailing 120 month period. Percentage of positive months, standard deviation, value of \$1,000, and Sharpe ratio comparisons are based on monthly data over the trailing 120 **VENTAGE MEXICO PARTICLE PROPERTY OF STANDARD S**

Index fact sheet as of October 31, 2024

