VFID Facts

Ticker

Price Return: VFID Total Return: VFIDG Net Total Return: VFIDN

> Index Launch November 29, 2023

Base Value 1,000 on December 15, 2000

Index Calculation Every fifteen (15) seconds

Reconstitution Dates Every 3rd Friday of March and September

Rebalancing Dates Every 3rd Friday of March, June, September and December

Index Rules
Available at vettafi.com

Portfolio Characteristics

Number of Companies: 23

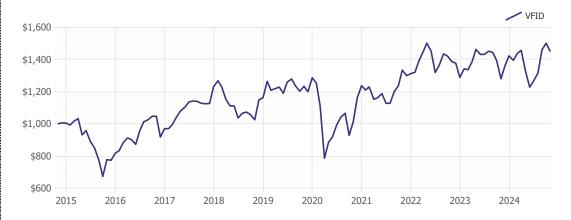
Company Size by Market Capitalization (millions):

Average: \$13,766 Median: \$6,238 Largest: \$80,508 Smallest: \$2,243

Performance Data

3 Month: 10.2% 6 Month: 9.1% 1.8% YTD: 1 Year: 13.1% Annualized 3 Year: 2.8% Annualized 5 Year: 3.3% Annualized 10 Year: 3.8% Standard Deviation: 21.1% Sharpe Ratio: 0.18 The VettaFi Indonesia Large/Mid Cap Country Index represents the investment opportunity in the Large/Mid Cap segment of Indonesia's market.

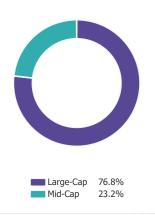
Performance of \$1,000 invested



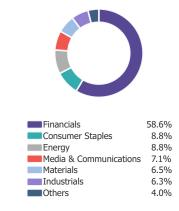
Top 10 Constituents

Company Name	Sector	Ticker	Index Weight
Bank Central Asia Tbk PT	Financials	BBCA IJ	26.5%
Bank Rakyat Indonesia (Persero) Tbk	Financials	BBRI IJ	15.4%
Bank Mandiri (Persero) Tbk PT	Financials	BMRI IJ	14.1%
Dian Swastatika Sentosa TBK	Energy	DSSA IJ	6.5%
Telkom Indonesia(Persero) Tbk PT	Media & Communications	TLKM IJ	6.4%
Astra International Tbk Pt	Industrials	ASII IJ	4.4%
Pantai Indah Kapuk Dua Tbk PT	Materials	PANI IJ	3.4%
Goto Gojek Tokopedia Tbk	Consumer Discretionary	GOTO IJ	2.8%
PT Sumber Alfaria Trijaya Tbk	Consumer Staples	AMRT IJ	2.6%
Adaro Energy Indonesia TBK	Energy	ADRO IJ	2.2%
		Total:	84.5%

Market Capitalization



Sector Weightings



VettaFi, a data, analytics, and thought leadership company, is transforming financial services from an industry to a community — one relationship at a time. In addition to providing interactive online tools and research, VettaFi offers asset managers an array of indexing and digital distribution solutions to innovate and scale their businesses. With billions in assets benchmarked to its indices — and more than 200 customers globally — asset managers look to VettaFi for benchmarks and best-in-class index solutions.

It is not possible to invest directly in an index. Index performance does not reflect the deduction of any fees or expenses. VettaFi does not sponsor, endorse, sell, or promote any investment product linked to or based on the VettaFi Indonesia Large/Mid Cap Index. Performance is provided on a total-return basis. Correlation is based on monthly data over the trailing 120 month period. Percentage of positive months, standard deviation, value of \$1,000, and Sharpe ratio comparisons are based on monthly data over the trailing 120 month period. The VettaFi Indonesia Large/Mid Cap Index is the exclusive property of VettaFi, which shall have no liability for any errors or omissions in calculating the Index.