#### VFCDXL / VettaFi Canada Materials Capped Index

Index fact sheet as of October 31, 2024

#### **VFCDXL** Facts

Ticker Price Return: VFCDXL Total Return: VFCDXLG Net Total Return: VFCDXLN

> Index Launch January 31, 2024

**Base Value** 1,000 on December 15, 2000

Index Calculation Every fifteen (15) seconds

Reconstitution Dates Every 3rd Friday of March and September

Rebalancing Dates Every 3rd Friday of March, June, September and December

> Index Rules Available at vettafi.com

## Portfolio Characteristics

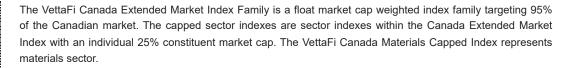
Number of Companies: 53

Company Size by Market Capitalization (millions):

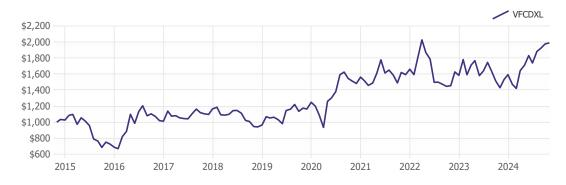
\$6,623
\$2,374
\$42,989
\$1,157

## **Performance Data**

3 Month:	5.6% 16.3%
	16.3%
6 Month:	
YTD:	24.9%
1 Year:	39.1%
Annualized 3 Year:	7.1%
Annualized 5 Year:	11.1%
Annualized 10 Year:	7.1%
	28.1%
Sharpe Ratio:	0.34



## Performance of \$1,000 invested



# **Top 10 Constituents**

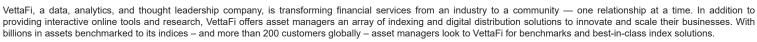
**Market Capitalization** 

Company Name	Sector	Ticker	Weight
Agnico Eagle Mines Ltd	Materials	AEM	13.4%
Barrick Gold Corporation	Materials	GOLD	10.5%
Wheaton Precious Metals Corporation	Materials	WPM	9.3%
Franco Nevada Corp	Materials	FNV	7.9%
Teck Resources Limited	Materials	TECK	7.4%
Nutrien Ltd	Materials	NTR	7.4%
Kinross Gold Corp.	Materials	KGC	3.8%
Ivanhoe Mines Ltd.	Materials	IVN CN	3.0%
First Quantum Minerals Ltd.	Materials	FM CN	2.7%
CCL Industries Inc	Materials	CCL/B CN	2.7%
		Total:	68.0%



**Sector Weightings** 

Materials 100.0%



It is not possible to invest directly in an index. Index performance does not reflect the deduction of any fees or expenses. VettaFi does not sponsor, endorse, sell, or promote any investment product linked to or based on the VettaFi Canada Materials Capped Index. Performance is provided on a total-return basis. Correlation is based on monthly data over the trailing 120 month period. Percentage of positive months, standard deviation, value of \$1,000, and Sharpe ratio comparisons are based on monthly data over the trailing 120 month period. The VettaFi Canada Materials Capped Index is the exclusive property of VettaFi, which shall have no liability for any errors or omissions in calculating the Index.



lun el e su