### **SNR3000 Facts**

## Ticker

Price Return: SNR3000 Total Return: SNR3000T Net Total Return: SNR3000N

> Index Launch January 29, 2018

Base Value 1,000 on December 17, 1999

Index Calculation Every fifteen (15) seconds

Reconstitution Dates Every 3rd Friday of June and December

Rebalancing Dates Every 3rd Friday of March, June, September and December

Index Rules
Available at vettafi.com

# Portfolio Characteristics

Number of Companies: 2,956

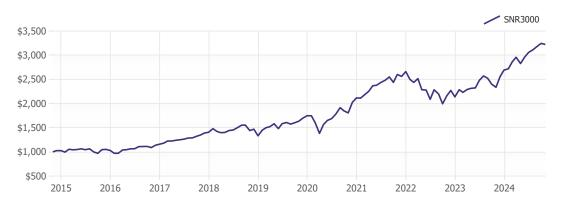
Company Size by Market Capitalization (millions):

Average: \$19,171
Median: \$2,017
Largest: \$3,434,767
Smallest: \$9

# **Performance Data**

3 Month: 3.5% 13.9% 6 Month: 19.7% YTD: 1 Year: 37.8% Annualized 3 Year: 7.4% Annualized 5 Year: 14.5% Annualized 10 Year: 12.4% Standard Deviation: 15.7% Sharpe Ratio: 0.75 The VettaFi US Benchmark Indexes are a family of benchmark indexes designed to provide accurate coverage to segments of publicly listed US stocks that together represent over 98% of the market capitalization of the US market. The VettaFi US Equity 3000 Index represents the 3000 largest US stocks.

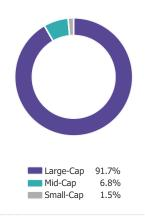
# Performance of \$1,000 invested



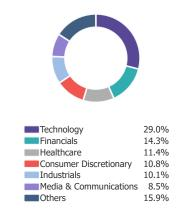
# **Top 10 Constituents**

Company Name	Sector	Ticker	Index Weight
Apple Inc.	Technology	AAPL	6.2%
NVIDIA Corp.	Technology	NVDA	5.7%
Microsoft Corp.	Technology	MSFT	5.4%
Alphabet Inc.	Media & Communications	GOOGL	3.4%
Amazon.com Inc.	Consumer Discretionary	AMZN	3.2%
Meta Platforms Inc	Media & Communications	META	2.2%
Berkshire Hathaway Inc.	Financials	BRK/B	1.5%
Broadcom Inc	Technology	AVGO	1.4%
Eli Lilly & Co.	Healthcare	LLY	1.3%
Tesla Inc	Consumer Discretionary	TSLA	1.3%
		Total:	31.6%

#### **Market Capitalization**



#### **Sector Weightings**



VettaFi, a data, analytics, and thought leadership company, is transforming financial services from an industry to a community — one relationship at a time. In addition to providing interactive online tools and research, VettaFi offers asset managers an array of indexing and digital distribution solutions to innovate and scale their businesses. With billions in assets benchmarked to its indices — and more than 200 customers globally — asset managers look to VettaFi for benchmarks and best-in-class index solutions.

It is not possible to invest directly in an index. Index performance does not reflect the deduction of any fees or expenses. VettaFi does not sponsor, endorse, sell, or promote any investment product linked to or based on the VettaFi US Equity 3000 Index. Performance is provided on a total-return basis. Correlation is based on monthly data over the trailing 120 month period. Percentage of positive months, standard deviation, value of \$1,000, and Sharpe ratio comparisons are based on monthly data over the trailing 120 month period. The VettaFi US Equity 3000 Index is the exclusive property of VettaFi, which shall have no liability for any errors or omissions in calculating the Index.