SNR2KG Facts

Ticker

Price Return: SNR2KG Total Return: SNR2KGT Net Total Return: SNR2KGN

> Index Launch February 04, 2019

Base Value 1,000 on June 17, 2005

Index Calculation Every fifteen (15) seconds

Reconstitution Dates Every 3rd Friday of June and December

Rebalancing Dates Every 3rd Friday of March, June, September and December

Index Rules
Available at vettafi.com

Portfolio Characteristics

Number of Companies: 1,377

Company Size by Market Capitalization (millions):

Average: \$1,484

Median: \$969

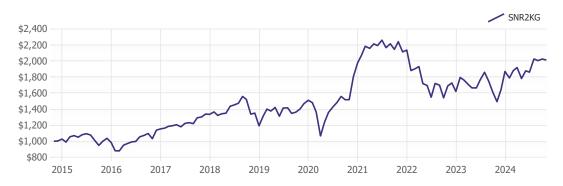
Largest: \$13,138

Smallest: \$30

Performance Data

3 Month: -0.6% 12.9% 6 Month: 7.6% YTD: 1 Year: 34.8% Annualized 3 Year: -3.5% Annualized 5 Year: 7.5% Annualized 10 Year: 7.2% Standard Deviation: 21.1% Sharpe Ratio: 0.39 The VettaFi US Style Indexes are families of indexes designed to measure the performance of portfolios exposed to a Growth or Value Style. The VettaFi US Equity Small-Cap Growth Index represents small-capitalization US stocks that are constituents of SNR2000 and maintain certain characteristics associated with "growth" stocks.

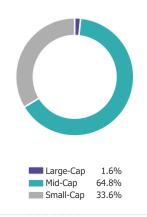
Performance of \$1,000 invested



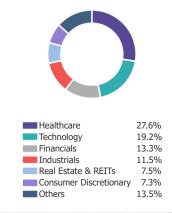
Top 10 Constituents

Company Name	Sector	Ticker	Index Weight
Ginkgo Bioworks Holdings Inc	Healthcare	DNA	0.9%
Reddit Inc	Media & Communications	RDDT	0.8%
Commvault Systems Inc.	Technology	CVLT	0.5%
Altair Engineering Inc	Technology	ALTR	0.5%
Loar Holdings Inc	Industrials	LOAR	0.5%
Lazard Inc	Financials	LAZ	0.5%
TPG Inc	Financials	TPG	0.5%
Arcadium Lithium PLC	Materials	ALTM	0.4%
Essential Properties Realty Trust Inc.	Real Estate & REITs	EPRT	0.4%
Zeta Global Holdings Corp	Technology	ZETA	0.4%
		Total:	5.4%

Market Capitalization



Sector Weightings



VettaFi, a data, analytics, and thought leadership company, is transforming financial services from an industry to a community — one relationship at a time. In addition to providing interactive online tools and research, VettaFi offers asset managers an array of indexing and digital distribution solutions to innovate and scale their businesses. With billions in assets benchmarked to its indices – and more than 200 customers globally – asset managers look to VettaFi for benchmarks and best-in-class index solutions.

It is not possible to invest directly in an index. Index performance does not reflect the deduction of any fees or expenses. VettaFi does not sponsor, endorse, sell, or promote any investment product linked to or based on the VettaFi US Equity Small-Cap Growth Index. Performance is provided on a total-return basis. Correlation is based on monthly data over the trailing 120 month period. Percentage of positive months, standard deviation, value of \$1,000, and Sharpe ratio comparisons are based on monthly data over the trailing 120 month period. The VettaFi US Equity Small-Cap Growth Index is the exclusive property of VettaFi, which shall have no liability for any errors or omissions in calculating the Index.