SNINFR Facts

Ticker

Price Return: SNINFR Total Return: SNINFRT Net Total Return: SNINFRN

> Index Launch October 21, 2020

Base Value 1,000 on December 17, 1999

Index Calculation Every fifteen (15) seconds

Reconstitution Dates Every 3rd Friday of June and December

Rebalancing Dates Every 3rd Friday of March, June, September and December

Index Rules
Available at vettafi.com

Portfolio Characteristics

Number of Companies: 284

Company Size by Market Capitalization (millions):

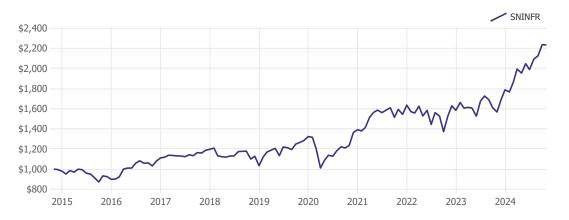
Average: \$17,313
Median: \$5,413
Largest: \$260,380
Smallest: \$199

Performance Data

3 Month: 6.6% 14.2% 6 Month: 24.9% YTD: 1 Year: 42.4% Annualized 3 Year: 11.9% Annualized 5 Year: 12.0% Annualized 10 Year: 8.4% Standard Deviation: 15.5% Sharpe Ratio: 0.52

The S-Network US Infrastructure Index is part of the S-Network Infrastructure Index Family that measures the performance of Infrastructure Builders and Owners segments in Global, International, and US markets.

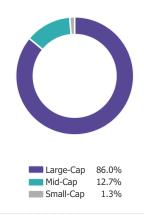
Performance of \$1,000 invested



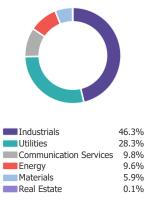
Top 10 Constituents

Company Name	Sector	Ticker	Index Weight
Caterpillar Inc	Industrials	CAT	3.9%
Verizon Communications Inc.	Communication Services	VZ	3.8%
Nextera Energy Inc	Utilities	NEE	3.5%
AT&T Inc	Communication Services	Т	3.4%
Honeywell International Inc.	Industrials	HON	2.9%
Eaton Corporation PLC	Industrials	ETN	2.8%
T-Mobile US Inc	Communication Services	TMUS	2.3%
Southern Co.	Utilities	SO	2.1%
Duke Energy Corp	Utilities	DUK	1.9%
Trane Technologies PLC	Industrials	TT	1.8%
		Total:	28.4%

Market Capitalization



Sector Weightings



VettaFi, a data, analytics, and thought leadership company, is transforming financial services from an industry to a community — one relationship at a time. In addition to providing interactive online tools and research, VettaFi offers asset managers an array of indexing and digital distribution solutions to innovate and scale their businesses. With billions in assets benchmarked to its indices — and more than 200 customers globally — asset managers look to VettaFi for benchmarks and best-in-class index solutions. VetttaFi owns and administers S-Network Global indexes.

It is not possible to invest directly in an index. Index performance does not reflect the deduction of any fees or expenses. VettaFi does not sponsor, endorse, sell, or promote any investment product linked to or based on the S-Network US Infrastructure Index. Performance is provided on a total-return basis. Correlation is based on monthly data over the trailing 120 month period. Percentage of positive months, standard deviation, value of \$1,000, and Sharpe ratio comparisons are based on monthly data over the trailing 120 month period. The S-Network US Infrastructure Index is the exclusive property of VettaFi, which shall have no liability for any errors or omissions in calculating the Index.