SNBLDRX Facts

Ticker

Price Return: SNBLDRX Total Return: SNBLDRXT Net Total Return: SNBLDRXN

> Index Launch October 21, 2020

Base Value 1,000 on December 17, 1999

Index Calculation Every fifteen (15) seconds

Reconstitution Dates Every 3rd Friday of June and December

Rebalancing Dates Every 3rd Friday of March, June, September and December

Index Rules
Available at vettafi.com

Portfolio Characteristics

Number of Companies: 50

Company Size by Market Capitalization (millions):

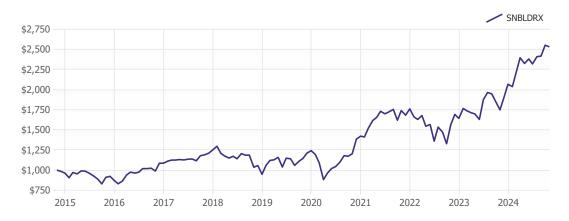
Average: \$41,306 Median: \$31,597 Largest: \$182,419 Smallest: \$5,712

Performance Data

3 Month: 5.1% 8.9% 6 Month: 22.5% YTD: 1 Year: 44.7% Annualized 3 Year: 13.3% Annualized 5 Year: 17.2% Annualized 10 Year: 9.7% Standard Deviation: 20.9% Sharpe Ratio: 0.51

The S-Network US Infrastructure Builders Extra-Liquid Index is a higher cap and higher liquidity US Infrastructure Builders Index.

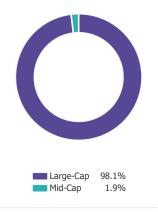
Performance of \$1,000 invested



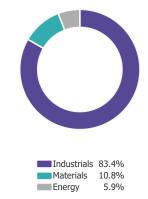
Top 10 Constituents

Company Name	Sector	Ticker	Index Weight
Caterpillar Inc	Industrials	CAT	8.3%
Honeywell International Inc.	Industrials	HON	6.6%
Eaton Corporation PLC	Industrials	ETN	6.5%
Trane Technologies PLC	Industrials	TT	4.1%
GE Vernova Inc.	Industrials	GEV	4.1%
Parker-Hannifin Corp.	Industrials	PH	4.0%
Illinois Tool Works Inc.	Industrials	ITW	3.8%
3M Company	Industrials	MMM	3.5%
Freeport-McMoRan Inc.	Materials	FCX	3.2%
Emerson Electric Co.	Industrials	EMR	3.0%
		Total:	46.9%

Market Capitalization



Sector Weightings



VettaFi, a data, analytics, and thought leadership company, is transforming financial services from an industry to a community — one relationship at a time. In addition to providing interactive online tools and research, VettaFi offers asset managers an array of indexing and digital distribution solutions to innovate and scale their businesses. With billions in assets benchmarked to its indices — and more than 200 customers globally — asset managers look to VettaFi for benchmarks and best-in-class index solutions. VetttaFi owns and administers S-Network Global indexes.

It is not possible to invest directly in an index. Index performance does not reflect the deduction of any fees or expenses. VettaFi does not sponsor, endorse, sell, or promote any investment product linked to or based on the S-Network US Infrastructure Builders Extra Liquid Index. Performance is provided on a total-return basis. Correlation is based on monthly data over the trailing 120 month period. Percentage of positive months, standard deviation, value of \$1,000, and Sharpe ratio comparisons are based on monthly data over the trailing 120 month period. The S-Network US Infrastructure Builders Extra Liquid Index is the exclusive property of VettaFi, which shall have no liability for any errors or omissions in calculating the Index.