SN3000 Facts

Ticker

Price Return: SN3000 Total Return: SN3000T Net Total Return: SN3000N

> Index Launch September 21, 2015

Base Value 1,000 on December 17, 1999

Index Calculation Every fifteen (15) seconds

Reconstitution Dates Every 3rd Friday of June and December

Rebalancing Dates Every 3rd Friday of March, June, September and December

Index Rules
Available at vettafi.com

Portfolio Characteristics

Number of Companies: 2,949

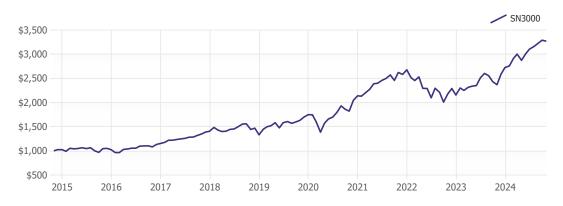
Company Size by Market Capitalization (millions):

Average: \$18,721 Median: \$1,693 Largest: \$3,434,767 Smallest: \$9

Performance Data

3 Month: 3.5% 13.7% 6 Month: 20.0% YTD: 1 Year: 38.0% Annualized 3 Year: 7.6% Annualized 5 Year: 14.9% Annualized 10 Year: 12.6% Standard Deviation: 15.8% Sharpe Ratio: 0.76 The VettaFi US Benchmark Indexes are a family of benchmark indexes designed to provide accurate coverage to segments of publicly listed US stocks that together represent over 98% of the market capitalization of the US market. The S-Network US Equity 3000 Index represents the 3000 largest US stocks exclude REITS.

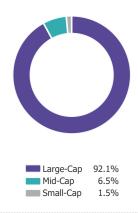
Performance of \$1,000 invested



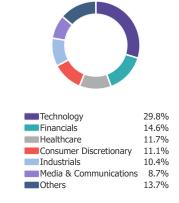
Top 10 Constituents

Company Name	Sector	Ticker	Index Weight
Apple Inc.	Technology	AAPL	6.4%
NVIDIA Corp.	Technology	NVDA	5.8%
Microsoft Corp.	Technology	MSFT	5.6%
Alphabet Inc.	Media & Communications	GOOGL	3.5%
Amazon.com Inc.	Consumer Discretionary	AMZN	3.2%
Meta Platforms Inc	Media & Communications	META	2.3%
Berkshire Hathaway Inc.	Financials	BRK/B	1.5%
Broadcom Inc	Technology	AVGO	1.4%
Eli Lilly & Co.	Healthcare	LLY	1.3%
Tesla Inc	Consumer Discretionary	TSLA	1.3%
		Total:	32.5%





Sector Weightings



VettaFi, a data, analytics, and thought leadership company, is transforming financial services from an industry to a community — one relationship at a time. In addition to providing interactive online tools and research, VettaFi offers asset managers an array of indexing and digital distribution solutions to innovate and scale their businesses. With billions in assets benchmarked to its indices — and more than 200 customers globally — asset managers look to VettaFi for benchmarks and best-in-class index solutions. VetttaFi owns and administers S-Network Global indexes.

It is not possible to invest directly in an index. Index performance does not reflect the deduction of any fees or expenses. VettaFi does not sponsor, endorse, sell, or promote any investment product linked to or based on the S-Network US Equity 3000 Index. Performance is provided on a total-return basis. Correlation is based on monthly data over the trailing 120 month period. Percentage of positive months, standard deviation, value of \$1,000, and Sharpe ratio comparisons are based on monthly data over the trailing 120 month period. The S-Network US Equity 3000 Index is the exclusive property of VettaFi, which shall have no liability for any errors or omissions in calculating the Index.