JWT / S-Network Water Tech

Index fact sheet as of October 31, 2024

JWT Facts

Ticker Price Return: JWT Total Return: JWTRR Net Total Return: JWTTR

> Index Launch September 15, 2008

Base Value 1,000 on June 24, 2002

Index Calculation Every fifteen (15) seconds

Reconstitution Dates Every 3rd Friday of June and December

Rebalancing Dates Every 3rd Friday of March, June, September and December

> Index Rules Available at vettafi.com

Portfolio Characteristics

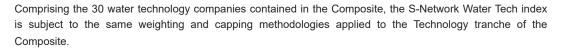
Number of Companies: 30

Company Size by Market Capitalization (millions):

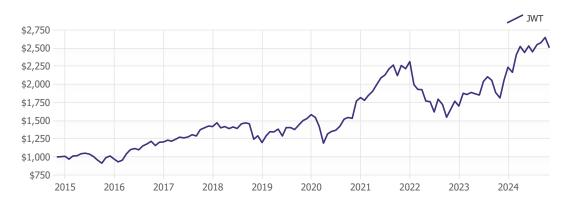
\$9,214
\$4,412
\$70,173
\$473

Performance Data

3 Month:	-1.7%
6 Month:	2.6%
YTD:	12.0%
1 Year:	38.1%
Annualized 3 Year:	3.5%
Annualized 5 Year:	10.8%
Annualized 10 Year:	9.6%
Standard Deviation: Sharpe Ratio:	18.7% 0.58
charpe ratio.	0.00



Performance of \$1,000 invested

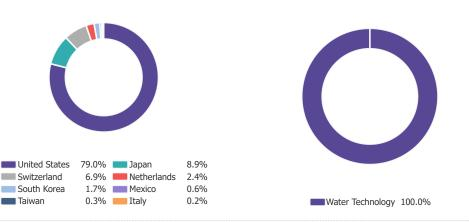


Top 10 Constituents

Company Name	Sector	Ticker	Index Weight
Ecolab Inc.	Water Technology	ECL	15.6%
Xylem Inc.	Water Technology	XYL	9.6%
Veralto Corp.	Water Technology	VLTO	8.0%
Geberit AG	Water Technology	GEBN SW	6.9%
Pentair PLC	Water Technology	PNR	5.4%
Idex Corporation	Water Technology	IEX	5.3%
Ebara Corp.	Water Technology	6361 JP	4.7%
Core & Main Inc	Water Technology	CNM	4.6%
Tetra Tech Inc	Water Technology	TTEK	4.4%
Advanced Drainage System Inc	Water Technology	WMS	4.3%
		Total:	68.7%

Country Weightings

Sector Weightings



VettaFi, a data, analytics, and thought leadership company, is transforming financial services from an industry to a community — one relationship at a time. In addition to providing interactive online tools and research, VettaFi offers asset managers an array of indexing and digital distribution solutions to innovate and scale their businesses. With billions in assets benchmarked to its indices – and more than 200 customers globally – asset managers look to VettaFi for benchmarks and best-in-class index solutions. VettaFi owns and administers S-Network Global indexes.

It is not possible to invest directly in an index. Index performance does not reflect the deduction of any fees or expenses. VettaFi does not sponsor, endorse, sell, or promote any investment product linked to or based on the S-Network Water Tech. Performance is provided on a total-return basis. Correlation is based on monthly data over the trailing 120 month period. Percentage of positive months, standard deviation, value of \$1,000, and Sharpe ratio comparisons are based on monthly data over the trailing 120 month period. The S-Network Water Tech is the exclusive property of VettaFi, which shall have no liability for any errors or omissions in calculating the Index.



lun el e su