#### JGI / S-Network Global Water Index

Index fact sheet as of October 31, 2024

### JGI Facts

**Ticker** Price Return: JGI Total Return: JGIRR Net Total Return: JGITR

> Index Launch September 15, 2008

**Base Value** 2,000 on June 24, 2002

Index Calculation Every fifteen (15) seconds

**Rebalancing Dates** On third Friday of last month of the calendar quarter

> Index Rules Available at vettafi.com

# Portfolio Characteristics

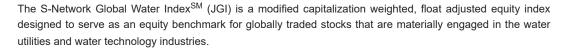
Number of Companies: 60

Company Size by Market Capitalization (millions):

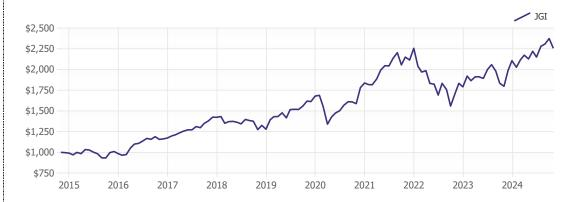
| Average:  | \$6,722  |
|-----------|----------|
| Median:   | \$2,754  |
| Largest:  | \$70,173 |
| Smallest: | \$206    |

## **Performance Data**

| 3 Month:            | -1.0% |
|---------------------|-------|
| 6 Month:            | 6.1%  |
| YTD:                | 7.1%  |
| 1 Year:             | 25.5% |
| Annualized 3 Year:  | 1.6%  |
| Annualized 5 Year:  | 6.9%  |
| Annualized 10 Year: | 8.5%  |
| Standard Deviation: | 15.3% |
| Sharpe Ratio:       | 0.58  |

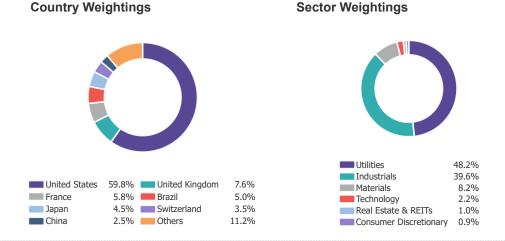


# Performance of \$1,000 invested



# **Top 10 Constituents**

| Company Name                      | Sector      | Ticker  | Index<br>Weight |
|-----------------------------------|-------------|---------|-----------------|
| Ecolab Inc.                       | Materials   | ECL     | 7.9%            |
| Veolia Environnement S.A.         | Utilities   | VIE FP  | 5.8%            |
| American Water Works Company Inc. | Utilities   | AWK     | 5.6%            |
| Xylem Inc.                        | Industrials | XYL     | 4.9%            |
| Veralto Corp.                     | Industrials | VLTO    | 4.0%            |
| Geberit AG                        | Industrials | GEBN SW | 3.5%            |
| Essential Utilities Inc           | Utilities   | WTRG    | 3.4%            |
| United Utilities Group PLC        | Utilities   | UU/ LN  | 2.8%            |
| Pentair PLC                       | Industrials | PNR     | 2.7%            |
| Severn Trent PLC                  | Utilities   | SVT LN  | 2.7%            |
|                                   |             | Total:  | 43.5%           |



VettaFi, a data, analytics, and thought leadership company, is transforming financial services from an industry to a community — one relationship at a time. In addition to providing interactive online tools and research, VettaFi offers asset managers an array of indexing and digital distribution solutions to innovate and scale their businesses. With billions in assets benchmarked to its indices – and more than 200 customers globally – asset managers look to VettaFi for benchmarks and best-in-class index solutions. VettaFi owns and administers S-Network Global indexes.

It is not possible to invest directly in an index. Index performance does not reflect the deduction of any fees or expenses. VettaFi does not sponsor, endorse, sell, or promote any investment product linked to or based on the S-Network Global Water Index. Performance is provided on a total-return basis. Correlation is based on monthly data over the trailing 120 month period. Percentage of positive months, standard deviation, value of \$1,000, and Sharpe ratio comparisons are based on monthly data over the trailing 120 month period. The S-Network Global Water Index is the exclusive property of VettaFi, which shall have no liability for any errors or omissions in calculating the Index.

