EURGI Facts

Ticker
Price Return: CSEUTOPR
Total Return: CSEUTOTR

Index Launch April 30, 2003

Base Value 100 on December 30, 1999

> Index Currency EUR

Rebalancing Dates
Month Ends

Index Rules
Available at vettafi.com

Index Characteristics

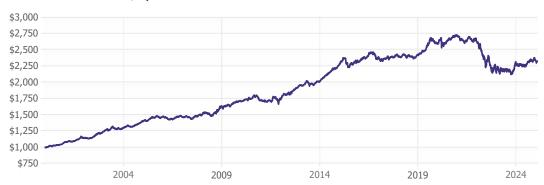
Number of Issues	481
Market Value	\$7.70 Trillion
Remaining Term	8.92
Modified Duration	6.98
Yield	2.77%

Performance Data

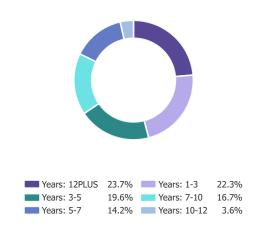
3 Month	0.72%
6 Month	1.43%
Year-to-Date	-0.09%
1 Year	2.23%
Annualized 3 Year	-3.49%
Annualized 5 Year	-2.53%
Annualized 10 Year	0.07%
Since Inception	3.43%

The Credit Suisse Eurozone Government Bond Index tracks a portfolio of Euro-denominated government bonds issued by a member of the Eurozone. (Note: The index will be rebranded in May of 2025 to: VettaFi Eurozone Government Bond Index)

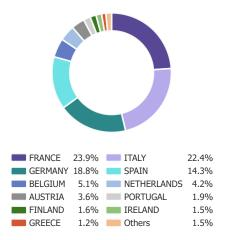
Performance of \$1,000 invested



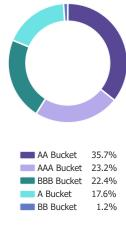
Term Breakdown



Country Breakdown



Rating Breakdown



VettaFi, a data, analytics, and thought leadership company, is transforming financial services from an industry to a community — one relationship at a time. In addition to providing interactive online tools and research, VettaFi offers asset managers an array of indexing and digital distribution solutions to innovate and scale their businesses. With billions in assets benchmarked to its indices — and more than 200 customers globally — asset managers look to VettaFi for benchmarks and best-in-class index solutions.

It is not possible to invest directly in an index. Index performance does not reflect the deduction of any fees or expenses. VettaFi does not sponsor, endorse, sell, or promote any investment product linked to or based on the European Treasury Index. Performance is provided on a total-return basis. The European Treasury Index is the exclusive property of VettaFi, which shall have no liability for any errors or omissions in calculating the Index.