EMCI Facts

Ticker

Price Return: EMCIPR Total Return: EMCITR

Index Launch June 30, 2009

Base Value 100 on October 31, 2001

Index Currency
USD

Rebalancing Dates
Month Ends

Index Rules
Available at vettafi.com

Index Characteristics

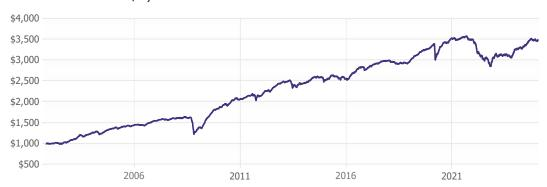
Number of Issues	2,564
Market Value	\$1.49 Trillion
Remaining Term	8.13
Modified Duration	4.54
Yield	6.09%
Benchmark Spread	174.74 bps
Asset Swap Spread	184.31 bps

Performance Data

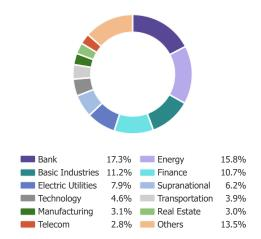
3 Month	0.28%
6 Month	2.20%
Year-to-Date	0.65%
1 Year	6.46%
Annualized 3 Year	0.65%
Annualized 5 Year	0.80%
Annualized 10 Year	3.26%
Since Inception	5.51%

The Credit Suisse Emerging Markets Credit Index is a market cap weighted benchmark covering USD denominated Corporate debt of corporations domiciled in Emerging Markets. (Note: The index will be rebranded in May of 2025 to: VettaFi Emerging Markets Corporate Index)

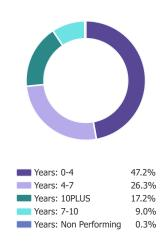
Performance of \$1,000 invested



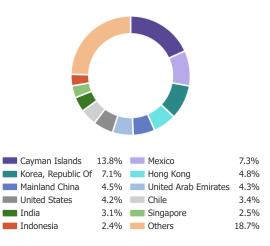
Sector Breakdown



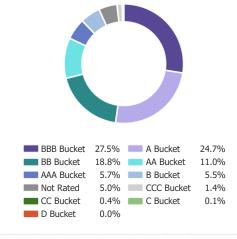
Term Breakdown



Country Breakdown



Rating Breakdown



VettaFi, a data, analytics, and thought leadership company, is transforming financial services from an industry to a community — one relationship at a time. In addition to providing interactive online tools and research, VettaFi offers asset managers an array of indexing and digital distribution solutions to innovate and scale their businesses. With billions in assets benchmarked to its indices — and more than 200 customers globally — asset managers look to VettaFi for benchmarks and best-in-class index solutions.

It is not possible to invest directly in an index. Index performance does not reflect the deduction of any fees or expenses. VettaFi does not sponsor, endorse, sell, or promote any investment product linked to or based on the Emerging Market Corporate Index. Performance is provided on a total-return basis. The Emerging Market Corporate Index is the exclusive property of VettaFi, which shall have no liability for any errors or omissions in calculating the Index.